

IMPORTANT INFORMATION

IMPORTANT INFORMATION

This presentation (the "Presentation") has been produced by Atlantic Sapphire ASA (the "Company") exclusively for information purposes. This Presentation has not been approved, reviewed or registered with any public authority or stock exchange. This Presentation is not a prospectus and does not contain the same level of information as a prospectus. This Presentation is strictly confidential and may not be disclosed, in whole or in part, or summarized or otherwise reproduced, distributed or referred to, in whole or in part, without prior written consent of the Company. To the best of the knowledge of the Company and its Board of Directors, the information contained in this Presentation is in all material respect in accordance with the facts as of the date hereof, and contains no material omissions likely to affect its import.

This Presentation contains certain forward-looking statements relating to the business, financial performance and results of the Company and/or the industry in which it operates or intends to operate. Forward-looking statements concern future circumstances and results and other statements that are not historical facts, sometimes identified by the words "believes", expects", "predicts", "intends", "projects", "plans", "estimates", "aims", "foresees", "anticipates", "targets", and similar expressions. The forward-looking statements contained in this Presentation, including assumptions, opinions and views of the Company or cited from third party sources are solely opinions and forecasts which are subject to risks, uncertainties and other factors that may cause actual events to differ materially from any anticipated development. None of the Company or any of its subsidiary undertakings or any such person's officers or employees provides any assurance that the assumptions underlying such forward-looking statements are free from errors nor does any of them accept any responsibility for the future accuracy of the opinions expressed in this Presentation or the actual occurrence of the forecasted developments. The Company assumes no obligation to update any forward-looking statements or to conform these forward-looking statements to our actual results. Furthermore, information about past performance given in this Presentation is given for illustrative purposes only and should not be relied upon as, and is not, an indication of future performance. No representation or warranty (express or implied) is made as to, and no reliance should be placed on, any information, including projections, estimates, targets and opinions, contained herein, and no liability whatsoever is accepted as to any errors, omissions or misstatements contained herein, and, accordingly, neither the Company nor any of its parent or subsidiary undertakings or any such person's officers or employees accepts any liability whatsoever arising directly or in

By reviewing this Presentation you acknowledge that you will be solely responsible for your own assessment of the market and the market position of the Company and that you will conduct your own analysis and be solely responsible for forming your own view of the potential future performance of the businesses of the Company. This Presentation must be read in conjunction with the recent financial reports of the Company and the disclosures therein, as well as other public disclosures made by the Company. The distribution of this Presentation may in certain jurisdictions be restricted by law. Persons in possession of this Presentation are required to inform themselves about, and to observe, any such restrictions. No action has been taken or will be taken in any jurisdiction by the Company that would permit the possession or distribution of this Presentation in any country or jurisdiction where specific action for that purpose is required.

This Presentation does not in itself constitute an offer to sell or form part of, and should not be construed as, an offer or invitation for the sale or subscription of, or a solicitation of an offer to buy or subscribe for, any shares or other securities in any jurisdiction, nor shall it or any part of it or the fact of its distribution form the basis of, or be relied on in connection with, any offer, contract, commitment or investment decision relating thereto, nor does it constitute a recommendation regarding the securities of the Company.

This Presentation must be read in conjunction with the stock exchange release to which it is attached.

By reviewing this Presentation, you agree to be bound by the foregoing limitations.

This Presentation speaks as of August 26, 2022. Neither the delivery of this Presentation nor any further discussions of the Company with any of the recipients shall, under any circumstances, create any implication that there has been no change in the affairs of the Company since such date. The Company does not intend, and does not assume any obligation, to update or correct any information included in this Presentation. This Presentation shall be governed by Norwegian law, and any disputes relating to hereto is subject to the sole and exclusive jurisdiction of Norwegian courts, with Oslo District Court as legal venue.



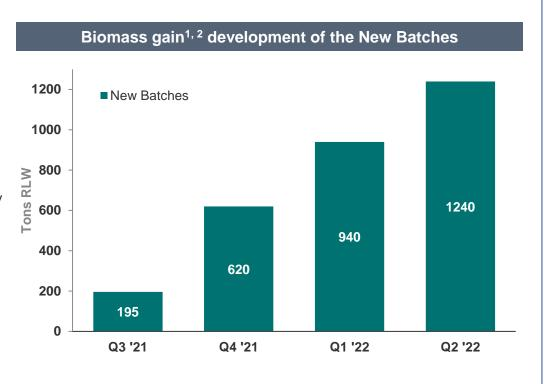
- Stable conditions allowed for the fine-tuning of US Phase 1 Bluehouse operations
- Harvest of Initial Batches with high degree of maturation concluded, no signs of early maturation issues on New Batches
- Significant reduction of cost per kg produced compared to 2021
- New filleting facility completed that sets the foundation for cost efficient processing, higher yields and better-quality control
- Consistent price achievement on premium fish (superior, 3kg+)
- Risk mitigation strategies implemented to address key operational and systemic risks
- US Phase 2 construction focused on optimizing project quality and cost rather than speed
- Completed financing of the US Phase 2 expansion through a USD 125m private placement and USD 98m in additional term debt



Stable Conditions And Fine-Tuning Of Operations

Operational status

- Normal maturation levels across all batches
- Low mortality across the farm
- Current run rate feeding: ~28 tons/day (Aug 25, 2022)
 - ~75% of steady state
- All 19 RAS systems now stocked for the first time
- 17 months and counting without extraordinary mortality events – equivalent of 20 years for one single system³
- Expect to hit steady state⁴ standing biomass early Q4 2022
- Q2 2022 harvest volume of ~400t HOG



Biomass Gain Is Increasing



¹ Biomass gain: Estimated net change in standing biomass in the period, adjusted for actual harvest volumes. Includes any culling or mortality.

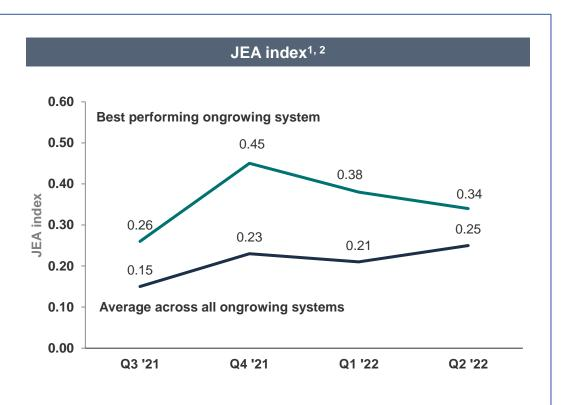
² New Batches: US batches introduced into the Bluehouse from mid-2020, farmed under stable conditions

^{3 #} of systems in use x months without any extraordinary mortality

⁴ Steady state: Full capacity utilization of the Phase 1 facility, when annualized biomass gain and harvest volumes are estimated to ~9,500t HOG

Current status

- Standing biomass of ~3,500t (Aug 25, 2022)
 - ~83% of the planned 'Ph. 1 steady state' standing biomass stocked
- Current estimated growth rates and a fully stocked farm would yield a JEA index of ~0.42, the equivalent of ~8,500t HOG
- Budget JEA Index of 0.47 in Phase 1, which yields
 ~9,500t HOG of annual production
- JEA Index and yield improvement tools include both higher growth rates and higher standing biomass



JEA Index Is Increasing With Growing Biomass



Focus on optimization in H2 2022

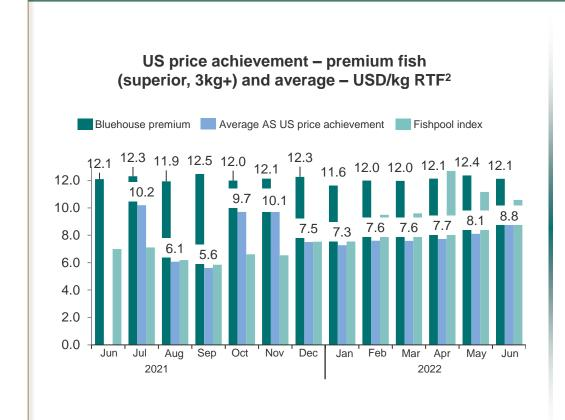
- Temperature: Intake water pre-cooling will give additional temperature stability and reduced power consumption
- Lighting: Additional tank lights to be installed to enhance appetite and mitigate maturation further
- Nutrition: Feed formula improvements implemented, expected to give positive effects on appetite, growth and product quality
- Processing: Fine-tuning of the filleting operation with focus on yields, processing cost and product quality
- Cost cutting: Multiple opportunities identified, offsetting inflationary pressure
 - AS Denmark experienced a significant reduction in costs once in stable operation

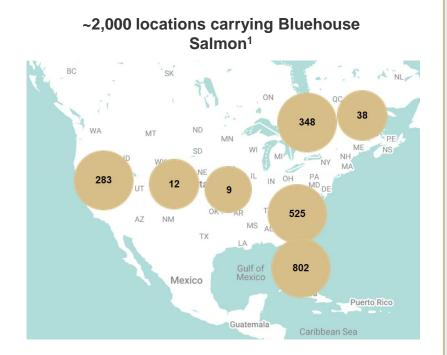


Fine-Tuning And Optimization Activities Ongoing To Increase Biomass Gain

Price Achievement and Footprint

Operational Update – August '22





Consistently High Price Achievement For Premium Bluehouse Salmon



¹ Bluehouse Salmon store locator is updated 'live' at bluehousesalmon.com/where-to-buy/

² Atlantic Sapphire 'Bluehouse premium' is fresh, superior, 3kg+ salmon on Return To Farm basis (excluding freight costs). Fishpool index price converted to USD using Norges Bank fx rates

H1 2022 – Key Figures

Operational Update – August '22

Unaudited (USD 1,000)	30 June 2022	30 June 2021
Operating revenue	9,678	10,878
EBIT	(12,344)	(49,732)
EBIT %	-127.55%	-457.18%
EBITDA	(5,726)	(42,242)
Net loss	(14,472)	(51,538)
Earnings per share:		
Basic earnings per share	(0.15)	(0.57)
Diluted earnings per share	(0.15)	(0.57)
Non-IFRS measures		
EBIT	(12,344)	(49,732)
Add back:		
Depreciation and amortization	6,618	7,490
Fair value adjustment on biological assets	(1,917)	(4,973)
EBITDA, pre-fair value adjustment on biological assets	(7,643)	(47,215)
Add back: Denmark (insurance proceeds) impairment of non-current assets	(25,289)	-
EBITDA, adjusted *	(32,932)	(47,215)
Total assets	363,421	392,061
Capital expenditures	33,642	21,114
Net interest bearing debt	41,395	(37,234)
Equity share	71.92%	81.77%

Strong Balance Sheet And Cost Base To Deliver Profitability At Full Phase 1 Production



^{*} EBITDA adjusted for fair value adjustment on biological assets, impairment of non-current assets, and Denmark insurance proceeds

H1 2022 – Financial Statements

Operational Update – August '22

H1 2022 Consolidated Statement of Operations

- Harvest volume: 1,217t HOG in H1 2022 (H1 2021: 1,275t HOG incl. AS Denmark)
- Other income: USD25.3m gain reflecting the Denmark insurance proceeds, reversing part of the H2 2021 impairment
- Total expenses in H1 2022 excl. gain from DK insurance proceeds down by USD13.3m Y/Y, despite similar harvest volume
 - Low mortality cost of USD1.3m (H1 2021: USD7.5m)
 - USD2.7m in temporary chiller rental costs (H1 2021: USD7.4m)
 - USD8.2m of indirect production costs expensed through cost of materials for underutilized capacity (H1 2021: USD8.8m)
 - USD1.4m frozen inventory write-down (H1 2021: zero)

H2 2022 Cost Outlook

- Cost inflation across most key production inputs, inflation remains a concern
 - Q2 2022 feed price: USD2.3/kg (incl. USD0.3/kg in transportation)
 - Chemical cost and consumption up: USD3m in H1 2022 (H2 '22e: USD5m)

Unaudited (USD 1,000)	30 June 2022	30 June 2021	
Revenue	9,678	10,878	
Expenses			
Cost of materials	32,084	38,365	
Fair value adjustment on biological assets	(1,917)	(4,973)	
Salary and personnel costs	3,437	5,870	
Other operating expenses	7,476	14,035	
Other income, net	(25,676)	(177)	
Impairment of non-current assets	-	-	
Depreciation and amortization	6,618	7,490	
Total expenses	22,022	60,610	
Operating loss	(12,344)	(49,732)	
Finance income	627	358	
Finance expense	(2,755)	(2,164)	
Loss before income tax	(14,472)	(51,538)	
Income tax	-	-	
Net loss	(14,472)	(51,538)	

Reduction Of Overall Costs Per KG Compared To The Same Period In 2021

Phase 2 capex status as of June 30, 2022

- ~\$70m invested
- Inflationary pressure on the phase 2 capex budget
 - Current estimate for total phase 2 capex is \$275-300m
- Focus on value engineering and working with contractors to optimize cost and quality for outstanding Phase 2 capex items

Estimated project completion

- Working to minimize the impact of construction and global supply chain issues on the timeline (e.g. concrete delivery delays)
- Current estimate is completion H1 2024 quality and cost optimization prioritized over building speed
- The Company decides when and how funds should be deployed towards
 Phase 2



The Timing of Phase 2 Construction Spending Remains at the Company's Discretion

H2 2022

- Biological performance: Solid improvement in feeding so far in Q3 2022, further improvements expected as Phase 1 transitions into steady state
- Expected harvest in H2 2022 (number of fish): 800,000 1,000,000
 - Harvest volumes will depend on average harvest weight
 - Minimum 2/3 of the fish to be harvested in Q4 2022
- Denmark: To initiate strategic review on the future of the Denmark Bluehouse
- Phase 2 construction: Value engineering is ongoing, working with contractors to optimize cost and quality for outstanding Phase 2 capex
- US demand: US salmon market continues to look strong despite inflationary pressure on consumer spending
- Offtake: Additional programs and customers expected as harvest volumes increase, price achievement expected to increase with harvest of New Batches



On The Verge Of Profitability For Land-Based Salmon



